

# || Pragati ||

Level 2 of Financial Literacy Program

# **Basics of Capital Markets**



Investor Awareness Program

# Who should go through this module?

- Hello, I am Pragati from Patna. Working in Delhi for an MNC from last 3 years.
- I am 28 years old and married recently.
- Invested my savings in FDs and Gold so far.
- Target: To buy a house in Delhi after 5 years.
- Now exploring more advanced investment avenues.
   I know the basics, now want to learn more about capital markets, de-mat, broker, stocks investments.





# Participate in the quiz and win exciting prizes













# Agenda

Capital Markets and its structure

Primary & Secondary Markets and Active v/s Passive Investing

Investing in Securities Market

Know your Broker

Account opening and other documentation for investing

Important aspects of clients dealing with their brokers



Myth busters

# What is meant by Capital Market?

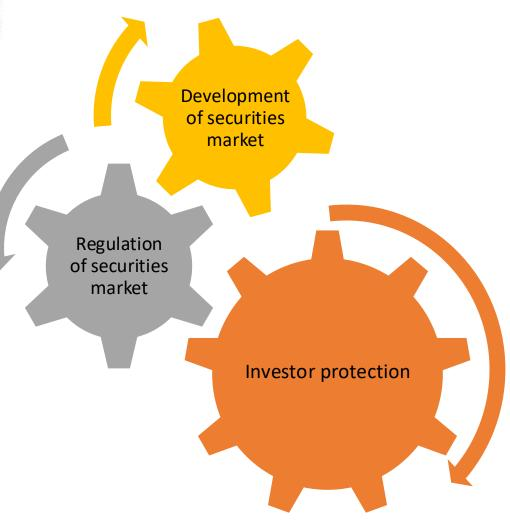
Capital market is a place where buyers and sellers indulge in trade (buying/selling) of financial securities like bonds, stocks, etc. The trading is undertaken by participants such as individuals and institutions. In India the capital markets is governed by Securities and Exchange Board of India - SEBI







- Formed as an administrative body under Ministry of Finance in 1988
- Autonomous Regulator for Securities
   Market through the Act of Parliament
- Various Acts administered
  - SEBI Act, 1992
  - Depositories Act, 1996
  - Securities Contract Regulation Act, 1956
  - Various provisions under Companies Act

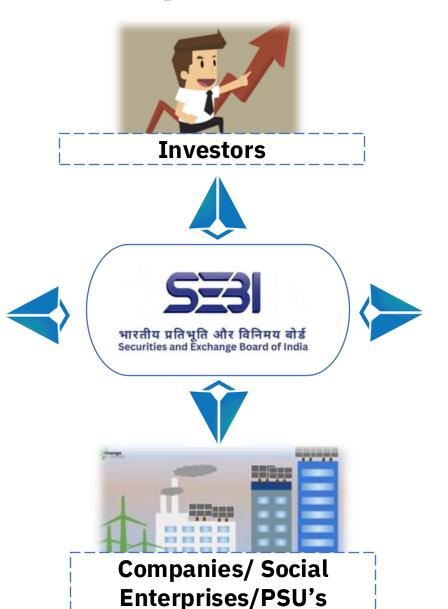




# **Structure of Indian Capital Market**



Stockbrokers, Investment Bankers, Mutual Funds etc





Exchanges/Clearing corporations and Depositories



# **Primary Markets v/s Secondary Markets**

#### **Primary Markets**



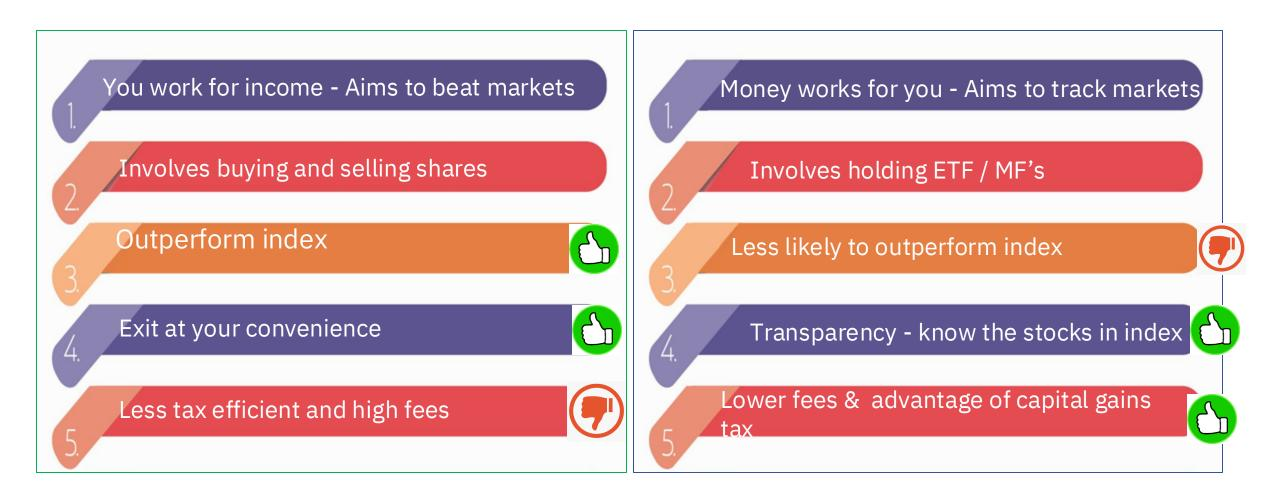
#### **Secondary Markets**



Features	Primary Market	Secondary market				
Definition	Securities issued first time to public	Trading of already issued and listed securities				
Price determination	Range is decided by Company in consultation with Merchant bankers	Supply and demand forces of market				
Key	Merchant bankers,	Stockbrokers, DP				
intermediaries	Bankers, RTA					
Purpose	Raise capital for expansion, diversification	Trading of securities and Liquidity to investors				




# **Active Investing** & Passive Investing





#### **How to Invest in Securities Market?**



- Account can be opened be carried out through offline and online mode.
- Ensure that you choose to provide nomination in all account or opt out of nomination.



#### **Know Your Broker**

#### **Background Verification**

 Registration Details, regulatory actions initiated by SEBI/Exchanges and complaints against the Stock-Broker (<u>Refer SEBI & NSE Website</u>)

#### **Other Details**

- Modes of trading Online (Trading Platform), offline (Branch Details)
- Brokerage and Other Key Charges
- Customer Services Range of Facilities Offered like Mutual Fund, IPO etc
- Advisory & Research Facilities
- Tools for Education/Learning





#### **Know Your Broker**

#### **Background Verification**

 Registration Details, regulatory actions initiated by SEBI/Exchanges and complaints against the Stock-Broker (Refer SEBI & NSE Website)

#### **Trading Modes**

• Email, calls, SMS etc (Offline) & Mobile app and website (Online)

#### **Charges**

• Brokerage, STT, Stamp duty, clearing charges, SEBI Turnover charges, Exchange charges.

#### **Range of customer Services**

Mutual Fund, IPO etc



#### **Know Your Broker**



Always ensure to transact with SEBI registered trading firm only.



#### **IMPORTANT**

# Documentation for your trading and dealing with Broker



# Account Opening Form (AOF) and other details

- Can be opened offline as well as online.
- Account Opening Form has two type of documents Mandatory and Voluntary documents.

#### **Documents required**

- Proof of Identity PAN, Aadhar
- Proof of Address Online signature image, camera







UCC













# What do I Receive on & After Account Opening?

Communication from Exchange

Welcome email

Free SMS & Email Alerts

Weekly Balance (Funds & Securities)

What do I do with this information?

Read & understand the doc

**Verify documents** 

**Report discrepancy** 

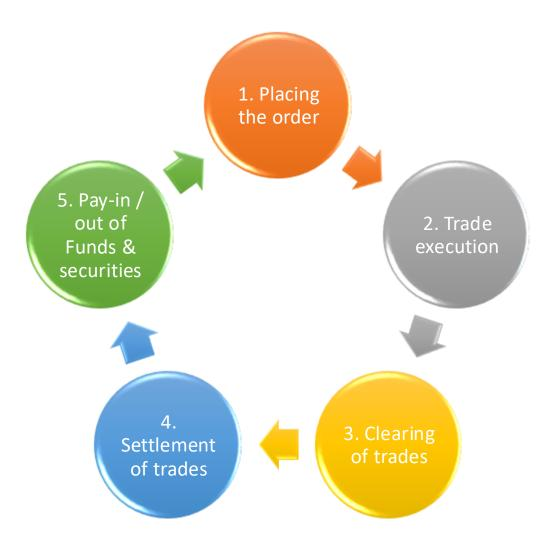


## **How does a Secondary Market Function?**

#### **Modes of Order Placement**

- Visit to broker's Office.
- Trade via Phone Call (Call via registered mobile Number only)
- Through an email to Stockbroker.
- By using Stockbroker's website / app on mobile (Online)

Broker is required to maintain recordings of order placement such as voice recordings / email / written communication, etc.





#### **Contract Note**

- Contract Note is an evidence of the trade done through stock broker.
- It must be signed and issued within 24 hours of execution
- Must contain -

#### **Digital Signature**

CONTRACT NOTE CUM TAX INVOICE (Tax Invoice under Section 31 of GST Act)

ORIGINAL FOR RECIPIENT

#### Trading Member Name, Address, SEBI regd No.

Λ		
	NAME OF COMPLIANCE OFFICER:	
	DEALING OFFICE ADDRESS:	

CONTRACT NOTE NO.:		Equity		
TRADE DATE 2021-01-01	SETTLEMENT NO			
	SETTLEMENT DATE			
Name of the Client Address of the Client(Place of Supply) PAN of Client UCC of Client Trading Back office code*				

	Equity	Futures and Options
*Trading/ Back Office Code (If Different from UCC)		

#### Sir/Madam

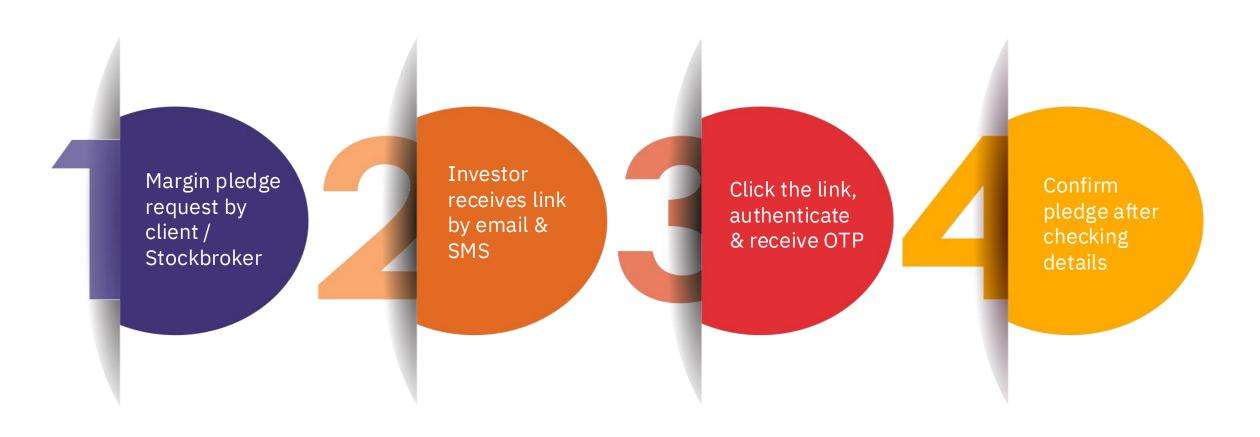
I / We have this day done by your order and on your account the following transactions:

Order No	Order Time	Trade No	Trade Time	Security/ Contract description	Buy(B)/ Sell(S)	Exchange	Quantity	Gross Rate/ Trade Price Per unit (in foreign currency) <sup>1</sup>	Gross Rate/ Trade Price Per unit (Rs) <sup>2</sup>	Brokerage per Unit (Rs)	Net Rate per unit (Rs)	Closing Rate per Unit(only for Derivatives) (Rs)	Net Total (Before Levies) (Rs)	Remarks
quity														
	11:12:13	9416400	11:20:24	HEMIPROP / INE0AJG01018	s		57		91.65		91.6500		5224.05	

	Equity	Futures and Options	NET TOTAL
PAY IN/ PAY OUT OBLIGATION	45825.00		45825.00
Brokerage and other charges	(0.01)		(0.01)
Net Pay-in / Pay-out	(1.37)		(1.37)



# Pledging of Securities by client/broker for Margin







# **Demat Debit and Pledge Instruction (DDPI)**





## Important aspects of clients dealing with their brokers

Contract note must be provided within 24 hours of trade Monthly / Quarterly settlement on first Friday No trade in last 30 days, stockbroker must return the funds Running account of securities not allowed & for funds -Voluntary Stockbroker to transfer shares with 24 hours of payout For margin purposes, use the "Margin Pledge" mechanism



## Famous sayings of famous investors

- Look at quality businesses and not just stocks
- Are you willing to own a stock for 10 years? If no, then don't own it even for 10 minutes
- Check thousands of stock and look for very high bargains
- Scrutinise how well the management is using the resources
- Always stay away from hot stocks
- Get rid of the weeds and water the flowers— not the other way around
- Market timing is a practical and emotional impossibility. Since you cannot predict the behaviour of the markets, you must learn to predict and control your behaviour



# **Demystifying - Securities Market**

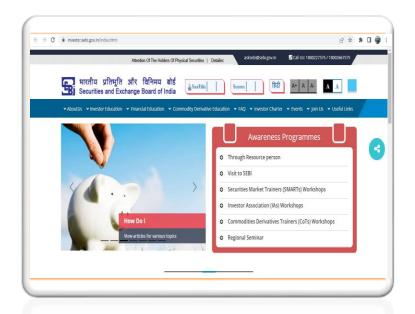
Myth

Reality

Gambling transfers wealth from a winner to loser. Investing increases overall wealth Stock Market is Gambling Trend consists of a series of advances and retreats, resulting in a net increase over time. Don't try to time the market What goes up must come down and vice versa By the time you hear the news, professional trading organizations have react faster than you can log into Buy What's In The News our account/



## To know more about securities market......



investor.sebi.gov.in/ index.html



Saarthi App





#### INVESTOR AWARENESS PLEDGE

I. [Your Name], hereby pledge that as an investor, an recognizing that taking informed decisions is key to achieving my financial goals and managing potential risks.

I am prioritizing the safety of my investments by conducting research before investing.

I am refraining from investing based on any unsolicited stock tips from any mode of communication.

I am never sharing my passwords and confidential information with anyone.

I am maintaining a long-term perspective when investing and avoiding speculation.

I am not getting influenced by market ups and downs, and I am maintaining my investments aligned to the financial goals.

By taking this Investor Awareness Pledge, I am affirming my commitment to being an informed and responsible investor.



#### **COMMON INVESTOR SERVICE CENTRES**



With an aim to enhance access and facilitate resolution of investor complaints, Common Investor Service Centres have been operationalised across the country. To find a CISC near you, click here: <a href="https://www.nseindia.com/contact/investor-services-centre">https://www.nseindia.com/contact/investor-services-centre</a>







TEST YOUR KNOWLEDGE WITH

# SEBI-Investor Certification Exam

The registration process is easy just use your Aadhaar and OTP. Don't miss this opportunity to test your financial skills and stay ahead



Think you know the basics of securities market?



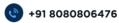
Test your knowledge of securities Markets and investment.



Test yor knowledge about investment process and associated risks



Test your attitude and behaviour towards Investment



certification@nism.ac.in

#### FREE ONLINE CERTIFICATION EXAM

To test your Knowledge about securities market



Free Study Material



SCAN FOR REGISTRATION

https://sice.nism.ac.in/





# Saa₹thi App



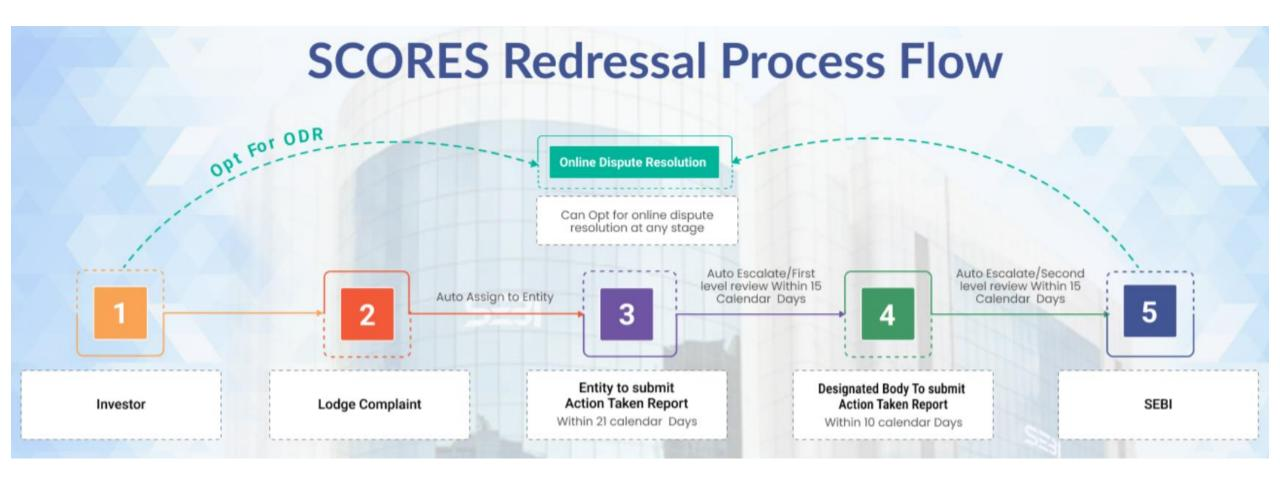


#### SEBI INVESTOR WEBSITE





# SCORES 2.0 - Online Grievance Redressal Facilitation Platform





#### ODR - ONLINE DISPUTE RESOLUTION

The SMART ODR Portal - Securities Market Approach for Resolution Through ODR Portal, has been established by the 7 Market Infrastructure Institutions together with ODR Institutions to help investors access efficient dispute resolution fully online.

Follow the steps below to resolve a dispute.

- Register on SMART ODR Portal
  Click on Create Account to register on the platform.
- 2 File a New Dispute
  Click on File a New Dispute to begin.
- Select Intermediary
  Select the Intermediary against whom you wish to file a dispute.
- Select Category
  Select the relevant Categories for your dispute.
- Enter Dispute Details
  Fill details of the dispute and attach relevant files or documents.
- Track Resolution Progress
  Once your dispute is filed, track progress easily under the Dispute Timeline.





#### We're also on





Follow us on your favourite social media channel to stay connected with valuable content on Financial & Capital Market.

Your interest means a lot!

To get regular updates on capital markets, subscribe to our YouTube channel.





#### **FEEDBACK**

**NSE Investor Awareness Program** 





Thank You!



31