

February 12, 2025

To,

National Stock Exchange of India Limited

The Listing Department
Exchange Plaza, C-1, Block G,
Bandra Kurla Complex, Bandra (East),
Mumbai-400051 (Maharashtra)

NSE SYMBOL: QUICKTOUCH ISIN: INEOK4D01020

SUB: OUTCOME OF BOARD MEETING

Dear Sir / Madam,

Pursuant to Regulation 30 and 33 of the SEBI (Listing Obligations and Disclosure Requirements) Regulations, 2015 the Board of Directors of Quicktouch Technologies Limited ("the Company"), in its meeting held on Wednesday, February 12, 2025, have inter-alia transacted the following businesses:-

- 1. Considered and Approved Unaudited Financial Results (Standalone and Consolidated) of the Company for the quarter and nine months ended December 31, 2024.
- 2. Limited Review Report (Standalone and Consolidated) issued by the M/s K A R M A & Co. LLP Chartered Accountants, Statutory Auditors of the Company for the Quarter ended and nine months ended December 31, 2024.
- 3. Press Release

The Board Meeting commenced at 05:00 P.M. and was concluded at 05:19 P.M.

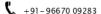
You are requested to take on record the above information.

Thanking you, Yours faithfully,

For Quicktouch Technologies Limited

Kajal Goel Company Secretary and Compliance Officer M.No. 66838

Enclosed: As above





203, D-Mall, Netaji Subhash
Place, Pitampura, Delhi – 110034

www.quicktouch.co.in





Independent Auditor's Limited Review Report on the quarterly and year to date Unaudited Standalone Financial results of the Company Pursuant to the Regulation 33 of the SEBI (Listing Obligations and Disclosure Requirements), 2015 (as amended)

To
The Board of Directors of
QUICKTOUCH TECHNOLOGIES LIMITED
(CIN: L74900DL2013PLC329536)

Opinion

GUJARAT

We have reviewed the accompanying Statement of Unaudited standalone financial results of **QUICKTOUCH TECHNOLOGIES LIMITED** (the company) and its branches, for the quarterly ended December 31, 2024 and the year to date results for the period from 1st April 2024 to 31st December 2024 (the "Statement") attached herewith, being submitted by the company pursuant to the requirement of Regulation 33 of the SEBI (Listing Obligations and Disclosure Requirements) Regulations, 2015, as amended ("Listing Regulations").

The Statements includes results of the Company- Quicktouch Technologies Limited and its' branch situated at Dafza, Dubai, UAE

This Statement, which is the responsibility of the Company's Management, has been prepared in accordance with the recognition and measurement principles laid down in the Indian Accounting Standard 34 "Interim Financial Reporting" ("Ind AS 34", prescribed under section 133 of the Companies Act, 2013, as amended, read with relevant rules issued there under and other accounting principles generally accepted in India and in compliance with regulation 33 of Listing Regulations. The statement has been approved by the company's Board of Directors. Our responsibility is to express a conclusion on the statement based on our review.

We conducted our review of the Statement in accordance with the Standard on Review Engagement (SRE) 2410 'Review of Interim Financial Information Performed by the Independent Auditors of the Entity', issued by the Institute of Chartered Accountants of India (ICAI). A review of interim financial information consists of making inquiries, primarily of the Company's personnel responsible for financial and accounting matters, and applying analytical and other review procedures. A review is substantially less in scope than an audit conducted in accordance with Standards on Auditing specified under section 143(10) of the

- Head Off.: 503, 5th Floor, "PATRON", Opp. Kensville Golf Academy, Rajpath Club to S P Ring Road, Bodakdev, Ahmedabad - 380054 LLPIN: AAO-7574
- Branch Off.: "KARMA HOUSE" Plot No. 24, GFTH, B/h. Param Hospital, BRTS Canal Road, Parvat Patia, Surat-395010. Tel: 90814 22241 E-mail: surat.rk@karmallp.in

www.karmallp.in

BIHAR

MAHARASHTRA DELHI JHARKHAND

Companies Act, 2013 and consequently does not enable us to obtain assurance that we would become aware of all significant matters that might be identified in an audit. Accordingly, we do not express an audit opinion.

Based on our review conducted and procedures performed as stated above, nothing has come to our attention that causes us to believe that the accompanying Statement of Unaudited Standalone Financial Results, prepared in accordance with the recognition and measurement principles laid down in the Applicable Accounting Standards and other recognized accounting principles generally accepted in India, has not disclosed the information required to be disclosed in terms of Regulation 33 of the SEBI (Listing Obligations and Disclosure Requirements) Regulations, 2015, as amended, including the manner in which it is to be disclosed, or that it contains any material misstatement.

Other Matters

We have not audited or reviewed the comparative financial information appearing in the statement of the corresponding quarter and nine months ended 31st December 2023, and year to date financial results for the period 01st April 2023 to 31st March, 2024. The comparative financial information appearing in the statement of the corresponding quarter and nine months ended 31st December 2023 and year to date financial results for the period 01st April 2023 to 31st March 2024 are audited by the previous auditors whose report expressed an unmodified opinion on those Standalone financial statements. Our Conclusions is not modified in respects of this matters.

This report is issued solely for the purpose of compliance with the applicable provisions of the SEBI (Listing Obligations and Disclosure Requirements) Regulations, 2015, and should not be used for any other purpose.

We do not express any opinion or provide any assurance on the future viability of the Company or the efficiency or effectiveness with which the management has conducted or will conduct the affairs of the Company.

Date: 12/02/2025

Place: Surat

For K A R M A & Co LLP Chartered Accountants ICAI FRN: 127544W/W100376

DOBARIA
PARESHKUM
AR KANJIBHAI +05'30'

Digitally sig
DOBARIA P.
KANJIBHAI +05'30'

Digitally signed by DOBARIA PARESHKUMAR KANJIBHAI Date: 2025.02.12 17:33:16

CA Paresh K. Dobaria
(Partner)

Mem. No. 122956

UDIN: 25122956BMHDGX5124



Unaudited Standalone Statement of Financial Results for the Quarter and Nine Month Ended on December 31, 2024

Particulars		Quarter			Nine Months Ended		(Rupees in 'Lakh Year Ended	
		Three Months Ended December 31, 2024	Previous Three months Ended September 30, 2024	Corresponding Three months Ended Previous Year December 31, 2023	Nine months Ended December 31, 2024	Corresponding Nine months Ended Previous Year December 31, 2023	Year Ended March 31, 2024	Previous Ye ended Man 31, 2023
1	Income	(Unaudited)	(Unaudited)	(Unaudited)	(Unaudited)	(Audited)	(Audited)	(Audited)
(a)						, , ,	pradiced	(Addited)
laj	Revenue from Operations	1,591.59	2,377.69	4,174.19	8,138.87	8,810.51	12,201,78	
(b)	Total Revenue from Operations	1,591.59	2,377.69	4,174.19	8,138.87	8,810.51		8,786
(0)	Other Income	56.48	84.59	(7.44)	212.20	51.31	12,201.78	8,786
	TOTAL INCOME	1,648.08	2,462.28	4,166.75	8,351.07		140.33	1
-				7200175	8,331.07	8,861.82	12,342.11	8,787
2	Expenses							
(a)	Cost of Material Consumed			-				
(b)	Purchase of Stock in Trade	891.87	1,614.42	3,426.31	6,154.65	7.151.04		
(c)	Change in Inventory			27.20.02	0,134.03	7,151.91	8,911.20	7,044
(d)	Finance Cost	34.41	28.03	20.12	89.90	42.31		-
(e)	Employee Benefit Expenses	229.28	198.39	121.18	559.97		65.14	
(f)	Depriciation and amortisation expenses	154.33	102.98	73.34	331.03	350.24	466.00	360
(g)	Other Expenses	142.19	266.03	256.35	564.88	214.43	305.11	272
	TOTAL EXPENSES	1,452.08	2,209.85	3,897.30		374.29	1,734.36	246
3	Profit before tax (1-2)	195.99	252.42	269.46	7,700.43	8,133.17	11,481.80	7,933
4	Tax Expense	222.00	232,42	269.46	650.64	728.65	860.30	854.
(a)	Current Tax	49.34	73.02	71.00				
(b)	Deferred Tax	25.75	(12,92)	54.80	163.77	189.45	216.54	235.
	Total tax expense	75.08		(4.30)	5.77	(19.87)	(32.78)	(20.
5	Profit after tax (3-4)	120.92	60.10	50.51	169.53	169.58	183.76	215.
6	Other Comprehensive income	120.92	192.32	218.95	481.11	559.06	676.54	639.
{a}	(i) Items that will not be reclassified to profit or loss							
	(ii) Income tax related to items that will not be reclassified to profit or loss							
(b)	(i) Items that will be reclassified to profit or loss				5/5/1-1/15/11			
	(ii) Income tax related to items that will be reclassified to profit or loss						ISHR 7	
	Total other comprehensive income, net of tax							de is
7	Total comprehensive income for the year (5+6)	120.92			CR. State of the Party of the P		MARIO N	
8	Paid up Weighted equity share capital (face value of Rs. 10)		192.32	218.95	481.11	559.06	676,54	639.0
		76.82	64.50	56.08	76.82	56.08	56.50	37.:
9	Reserve excluding Revaluation Rreserves as per Balance sheet of Previous Accounting year	10,489.96	8,615.65	2,214.85	10,489.96	2,214.85	2,332.32	875.4
10	Earning per share (not annualised)							
	0 1 (0 1		the state of the s		AND THE PARTY OF		St. Shared	
	Basic (Rs.)	1.57	2.98	3.90	6.26	9.97		

Notes:

- The above unaudited standalone financial results have been reviewed by the Audit Committee and approved by the Board of Directors in their respective meetings held on February 12, 2025. A Limited Review of these standalone financial results for the quarter and nine months ended December 31, 2024 has been carried out by the Statutory Auditors, as required under Regulation 33 of SEBI (LODR)
- These financial results of the Company have been prepared in accordance with the Accounting Standards as prescribed under Section 133 of the Companies Act, 2013 read with relevant rules issued thereunder, as amended from time to time and the other accounting principles generally accepted in India.
- The Company is engaged in the business of service (development of Software) and trading of IT enabled goods on Global basis. Based on guiding principles given in AS-17 "Segment Reporting", the business segment has been considered as the primary and the geographic segment. The Group has two geographic segments; domestic and Overseas.
- During the quarter, the Company upon receipt of balance 75% of the issue price (i e , Rs 147.127 per warrant) for 10,00,000 warrants, has allotted equal no of fully paid-up equity shares against conversion of said warrants exercised by the warrant holder As a result of such allotment, the paid-up equity share capital of the Company has increased from 98,15,996 equity shares to 1,08,15,996 equity shares of face value of Re 10 each. For the remaining warrants, the respective allottees have not yet exercised their option for conversion of the warrants into equity shares and accordingly, balance 75% money towards
- During the period, the Company has acquired 2 companies (Techquench Private Limited and Vidyahub Private Limited) become a wholly owned subsidiary of Quicktouch Technologies Limited.
- The figures for the previous period have been regrouped/ reclassified wherever necessary, to make them comparable.
- The results of the Company are available on the Company's website and also on the website of the NSE, www.nseindia.com, where the shares of the Company are listed.
- The Statement Standalone Segment Report is enclosed herewith.

February 12, 2025

OUCH TECHNOLOGIES LIMITED GAURAV JINDAL

+91-96670 09283

Info@quicktouch.co.in



203, D-Mall, Netaji Subhash Place, Pitampura, Delhi - 110034





(i) Interest**

(iii) Un-allocable income

Total Profit Before Tax

3. Capital Employed

(b) Trading - B

Total

(ii) Other Un-allocable Expenditure net off

(Segment assets - Segment Liabilities) (a) Software & Support Service – A

Standalone Reporting of Segment wise Revenue, Results and Capital Employed along with the quarterly results Quarter Nine Months Year Ended Corresponding Previous Three Three months Three months Nine months **Particulars** months Ended Nine months Ended Decembe ear Ended March **Ended Previous** ded Decembe **Ended Decembe** September 30, 31, 2024 31, 2024 Year December 31, 2024 31, 2023 2024 31, 2023 Unaudited Unaudited Unaudited Audited Audited Audited 1. Segment Revenue (net sale/income from each segment should be disclosed under this head) (a) Software & Support Service - A 663.60 703.82 1,089.12 1,652.27 2,040.92 (b) Trading – B 2.952.42 927.99 1,673.87 3,085.07 6,486.60 6,769.60 9.249.36 Total 1,591.59 2,377.69 4,174.20 8,138.87 8,810.51 12,201.78 Less: Inter Segment Revenue Net sales/Income From Operations 1,591.59 2,377.69 4,174.20 8.138.87 8,810.51 12,201.78 2. Segment Results (Profit)(+)/ Loss (-) before tax and interest from Each segment)# (a) Software & Support Service - A 441.34 625.48 613 33 1,306.54 1,223.83 1.518.78 (b) Trading – B 36.12 59.44 (30.96) 331.95 153.89 146.79 Total 477.46 684.92 582.38 1.638.49 1,377.72 1,665.56 Less:

(34.41)

(303.53)

56.48

195.99

1.003.72

2.158.18

3.161.90

(28.03)

(489.06)

84.59

252.42

1,558.99

2,427.43

3,986.42



(20.12)

(285.35)

269.46

955.40

3,592.92

4,548.32

(7.44)

(89.90)

(1,110.14)

212.20

650.64

1.003.72

2,158.18

3,161.90

(42.31)

(658.07)

51.31

728.65

955.40

3,592.92

4,548.32

(65.14)

(880.46)

140.33

860.30

1,046.41

3,772.73

4,819.14









Independent Auditor's Limited Review Report on the quarterly and year to date Unaudited Consolidated Financial results of the Company Pursuant to the Regulation 33 of the SEBI (Listing Obligations and Disclosure Requirements), 2015 (as amended)

To
The Board of Directors of
QUICKTOUCH TECHNOLOGIES LIMITED
(CIN: L74900DL2013PLC329536)

Opinion

GUJARAT

We have reviewed the accompanying Statement of Unaudited consolidated financial results of **QUICKTOUCH TECHNOLOGIES LIMITED** (the holding company) and its subsidiaries, for the quarterly ended December 31, 2024 and the year to date results for the period from 1st April 2024 to 31st December 2024 (the "Statement") attached herewith, being submitted by the company pursuant to the requirement of Regulation 33 of the SEBI (Listing Obligations and Disclosure Requirements) Regulations, 2015, as amended ("Listing Regulations").

This Statement, which is the responsibility of the Holding Company's Management, has been prepared in accordance with the recognition and measurement principles laid down in the Indian Accounting Standard 34 "Interim Financial Reporting" ("Ind AS 34", prescribed under section 133 of the Companies Act, 2013, as amended, read with relevant rules issued there under and other accounting principles generally accepted in India and in compliance with regulation 33 of Listing Regulations. The statement has been approved by the holding company's Board of Directors. Our responsibility is to express a conclusion on the statement based on our review.

We conducted our review of the Statement in accordance with the Standard on Review Engagement (SRE) 2410 'Review of Interim Financial Information Performed by the Independent Auditors of the Entity', issued by the Institute of Chartered Accountants of India (ICAI). A review of interim financial information consists of making inquiries, primarily of the Company's personnel responsible for financial and accounting matters, and applying analytical and other review procedures. A review is substantially less in scope than an audit conducted in accordance with Standards on Auditing specified under section 143(10) of the Companies Act, 2013 and consequently does not enable us to obtain assurance that we would become aware of all significant matters that might be identified in an audit. Accordingly, we do not express an audit opinion.

- Head Off.: 503, 5th Floor, "PATRON", Opp. Kensville Golf Academy, Rajpath Club to S P Ring Road, Bodakdev, Ahmedabad - 380054 LLPIN: AAO-7574
- Branch Off.: "KARMA HOUSE" Plot No. 24, GFTH, B/h. Param Hospital, BRTS Canal Road, Parvat Patia, Surat-395010. Tel: 90814 22241 E-mail: surat.rk@karmallp.in

www.karmallp.in

BIHAR

MAHARASHTRA DELHI JHARKHAND

Based on our review conducted and procedures performed as stated above, nothing has come to our attention that causes us to believe that the accompanying Statement of Unaudited Standalone Financial Results, prepared in accordance with the recognition and measurement principles laid down in the Applicable Accounting Standards and other recognized accounting principles generally accepted in India, has not disclosed the information required to be disclosed in terms of Regulation 33 of the SEBI (Listing Obligations and Disclosure Requirements) Regulations, 2015, as amended, including the manner in which it is to be disclosed, or that it contains any material misstatement.

Other Matters

We have not audited or reviewed the comparative financial information appearing in the statement of the corresponding quarter and nine months ended 31st December 2023, and year to date financial results for the period 01st April 2023 to 31st March, 2024. The comparative financial information appearing in the statement of the corresponding quarter and nine months ended 31st December 2023 and year to date financial results for the period 01st April 2023 to 31st March 2024 are audited by the previous auditors whose report expressed an unmodified opinion on those Standalone financial statements. Our Conclusions is not modified in respects of this matters.

This report is issued solely for the purpose of compliance with the applicable provisions of the SEBI (Listing Obligations and Disclosure Requirements) Regulations, 2015, and should not be used for any other purpose.

We do not express any opinion or provide any assurance on the future viability of the Holding Company and its' subsidiaries or the efficiency or effectiveness with which the management has conducted or will conduct the affairs of the Holding Company and its' subsidiaries.

Date: 12/02/2025

Place : Surat

For KARMA& Co LLP Chartered Accountants ICAI FRN: 127544W/W100376

> DOBARIA PARESHKUMA KANJIBHAI

Digitally signed by DOBARIA PARESHKUMAR Date: 2025.02.12 17:42:48

R KANJIBHAI +05'30'

CA Paresh K. Dobaria (Partner)

Mem. No. 122956 UDIN: 25122956BMHDGY6746



Unaudited Consolidated Statement of Financial Results for the Quarter and Nine Month Ended on December 31, 2024

			Quarter				(Rupees in 'Lakh')	
Particulars		Quarter			Nine Months		Year Ended	
		Three Months Ended December 31, 2024	Previous Three months Ended September 30, 2024	Corresponding Three months Ended Previous Year December 31, 2023	Nine months Ended December 31, 2024	Corresponding Nine months Ended Previous Year December 31, 2023	Year Ended March 31, 2024	Previous Year end March 31, 2023*
			(Unaudited)		(Unaudited)	(Audited)	(Audited)	(Audited)
1 Inc	come evenue from Operations							
	otal Revenue from Operations	1,598.75	2,423.89	4,173.43	8,192.23	8,810.51	12,215.54	8,786.2
	ther income	1,598.75	2,423.89	4,173.43	8,192.23	8,810.51	12,215.54	8,786.2
	OTAL INCOME	65.64	84.36	(7.45)	221.37	51.92	142.25	1.0
		1,664.39	2,508.25	4,165.98	8,413.60	8,862.43	12,357.79	8,787.3
2 Exp	penses							
	est of Material Consumed							_5,
	rchase of Stock in Trade	886.46	1,619.83	3,426.31	2000			
(c) Ch:	range in Inventory	000.40	1,019.03	3,426.31	6,154.65	7,151.91	8,911.20	7,044.9
	nance Cost	34,41	28.03	20.19	89.90			
	nployee Benefit Expenses	251.42	209.67	121.18	605.77	42.38	65.14	8.4:
	priciation and amortisation expenses	195.53	104.74	73.34		350.24	472.00	360.8
	her Expenses	149.39	270.72	257.60	373.99 579.60	214.43	305.11	272.9
	OTAL EXPENSES	1,517.21	2,232.99	3,898.62	7,803.91	376.08	1,746.58	246.0
	ofit before tax (1-2)	147.18	275.26	267.36	609.69	8,135.04 727.39	11,500.03	7,933.2
	x Expense		-	207.30	009.09	727.39	857.76	854.1
	rrent Tax	49.34	73.02	54.47	163.77	100.12	217.54	***
	ferred Tax	35.72	(3.31)	(4.30)	25.35	189.12 (19.87)	217.54	235.5
	tal tax expense	85.05	69.72	50.17	189.12	169.25	(32.78) 184.76	(20.5:
	ofit after tax (3-4)	62.13	205.54	217.19	420.57	558.14	673.00	215.0
6 Oth	her Comprehensive income				420.37	338.14	6/3.00	639.0
(a) (i) I	Items that will not be reclassified to profit or loss				100		514	
(ii)	Income tax related to items that will not be reclassified to profit or loss							
(b) (i) I	Items that will be reclassified to profit or loss							
(ii)	Income tax related to items that will be reclassified to profit or loss							
Tota	tal other comprehensive income,net of tax				1000			
7 Tota	tal comprehensive income for the year (5+6)	42.42						
8 Paid	d up Weighted equity share capital (face value of Rs. 10)	62.13 76.82	205.54	217.19	420.57	558.14	673.00	639.08
		76.82	64.50	56.08	76.82	56.08	56.50	37.15
9 Res Aco	serve excluding Revaluation Rreserves as per Balance sheet of Previous counting year	10426.98	7,133.95	2,215.01	10,426.98	2,215.01	2,329.87	875.49
	ning per share (not annualised)		1					
	ile (Rs.)	0.81	3.19	3.87	5.47	9.95	11.91	,===
Dilu	uted (Rs.)	0.81	3.19	3.87	5.47	9.95	11.91	17.20 17.20

- 1 The above unaudited consolidated financial results have been reviewed by the Audit Committee and approved by the Board of Directors in their respective meetings held on February 12, 2025. A Limited Review of these consolidated financial results for the quarter and nine months ended December 31, 2024 has been carried out by the Statutory Auditors, as required under Regulation 33 of SEBI (LODR) Regulations, 2015
- 2 These financial results of the Company have been prepared in accordance with the Accounting Standards as prescribed under Section 133 of the Companies Act, 2013 read with relevant rules issued thereunder, as amended from time to time and the other accounting principles generally accepted in India.
- 3 The consolidated financial results include the financial performance and figures of the Company's subsidiaries:
 - Qtouch Business Solutions Private Limited
 Tronix IT Solutions Private Limited
 - 3. Techquench Private Limited
 - 4. Vidyahub Private Limited
- 4 The Company is engaged in the business of service (development of Software) and trading of IT enabled goods on Global basis. Based on guiding principles given in AS-17 "Segment Reporting", the business segment has been considered as the primary and the geographic segment. The Group has two geographic segments; domestic and Overseas.
- 5 During the quarter, the Company upon receipt of balance 75% of the issue price (i e , Rs 147.127 per warrant) for 10,00,000 warrants, has allotted equal no of fully paid-up equity shares against conversion of said warrants exercised by the warrant holder As a result of such allotment, the paid-up equity share capital of the Company has increased from 98,15,996 equity shares to 1,08,15,996 equity shares of face value of Re 10 each. For the remaining warrants, the respective allottees have not yet exercised their option for conversion of the warrants into equity shares and accordingly, balance 75% money towards such remaining warrants is
- 8 During the period, the Company has acquired 2 companies (Techquench Private Limited and Vidyahub Private Limited) become a wholly owned subsidiary of Quicktouch Technologies Limited.
- 9 The figures for the previous period have been regrouped/ reclassified wherever necessary, to make them comparable.
- 10 The Statement consolidated Segment Report is enclosed herewith.

February 12, 2025

+91-96670 09283

Info@quicktouch.co.in

ECHNO OCH TECHNOLOGIES LIMITED GAURAV JINDAL

203. D-Mall Netaji Subhash

Place, Pitampura Delhi - 110034




CIN No.: L74900DL2013PLC329536



	Quarter			Nine N	Year Ended		
Particulars	Three months Ended December 31, 2024	Three months Ended September 30, 2024	Corresponding Three months Ended Previous Year December 31, 2023	Nine months Ended December 31, 2024	Nine months Ended December 31, 2023	Year Ended Marc 31, 2024	
1.010	(Unaudited)	(Unaudited)	(Unaudited)	(Unaudited)	Audited	Audited	
1. Segment Revenue					4 1 1 1 1 1 1 1 1 1	7.00.00	
(net sale/income from each segment should be disclosed under this (a) Software & Support Service – A (b) Trading – B	670.77 927.99	750.02	1088.36	1,705.63	2,040.92	2,966.18	
Total	1,598.75	1,673.87 2,423.89	3085.07	6,486.60	6,769.60	9,249.36	
Less: Inter Segment Revenue	1,336.73	2,423.89	4,173.43	8,192.23	8,810.51	12,215.54	
Net sales/Income From Operations	1,598.75	2,423.89	4,173.43	8,192.23	8,810.51	12,215.54	
Segment Results (Profit)(+)/ Loss (-) before tax and interest from Ea	ach segment)#		1,270113	0,152.25	0,810.31	12,215.54	
a) Software & Support Service – A (b) Trading – B Total	409.55 36.12	669.92 59.44	613.33 -30.96	1,319.19 331.95	1,223.83 153.89	1,532.54 146.79	
	445.67	729.37	582.38	1,651.14	1,377.72	1,679.33	
.ess: i) Interest** ii) Other Un-allocable Expenditure net off iii) Un-allocable income Total Profit Before Tax	(34.41) (329.71) 65.64	(28.03) (510.43) 84.36	(20.19) (287.38) (7.45)	(89.90) (1,172.92) 221.37	(42.38) (659.87) 51.92	(65.14) (898.68) 142.25	
B. Capital Employed	147.18	275.26	267.36	609.69	727.39	857.76	
Segment assets – Segment Liabilities) a) Software & Support Service – A							
	961.08	1,299.94	1,022.33	961.08	1,022.33	1,119.87	
b) Trading – B fotal	2,158.18	2,427.43	3,592.92	2,158.18	3,592.92	3,772.73	
Otal	3,119.26	3,727.37	4,615.25	3,119.26	4,615.25	4,892.60	







Quicktouch Technologies Limited Reports Consistent Profitability Growth Across All Quarters for FY 2024-25

Delhi- February 12, 2025 – Quicktouch Technologies Limited ("the Company") is pleased to announce its financial results for the quarter and nine months ended December 31, 2024, showcasing a robust performance across key financial metrics. The Company has demonstrated consistent profitability growth, reflecting its strong operational efficiencies, cost management strategies, and expansion into high-growth business verticals.

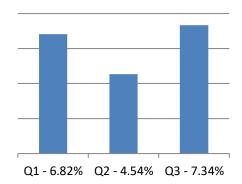
Key Profitability Highlights (Standalone & Consolidated)

Particulars	Fina	ncial Year 2024	Nine months	Nine Months	
	Q1	Q2	Q3	2023-24	2024-25
Total Income	2462.28	4240.72	1648.08	8861.82	8351.07
Profit before tax	202.22	252.42	195.99	728.65	650.64
Profit after tax	167.87	192.32	120.92	559.06	481.11
PAT Percentage	6.82%	4.54%	7.34%	6.31%	5.76%

Standalone Performance highlights for Quarter wise of FY25

- The Company reported a Profit After Tax (PAT) of ₹167.87 lakhs in Q1, ₹192.32 lakhs in Q2, and ₹120.92 lakhs in Q3 for FY 2024.
- The cumulative PAT for the nine months stood at ₹481.11 lakhs, highlighting steady earnings.

PAT Percentage (for quarter and nine months)



Standalone Performance highlights for 9M FY25

The Company generated total income of ₹8,351.07 lakhs for the nine months of FY 2024-25, reinforcing its strong business foundation.

Revised Shareholding Structure

In addition to strong financial performance, Quicktouch Technologies Limited has undergone a change in its shareholding structure following a recent allotment of shares to the public.

Particulars	Sharehold Septemb	O	Shareholding as on December 2024		
	No. of Shares	Percentage	No. of Shares	Percentage	
Promoter and Promoter Group	5,169,700	52.67%	5,169,700	47.8%	
Public	4,646,296	41.33%	5,646,296	52.2%	
Total	9,815,996	100	10,815,996	100%	

Key Reasons for Shareholding Changes

Quarterly Change (Sep 2024 – Dec 2024): The increase in public shareholding from 41.33% to 52.2% was due to the allotment made in the public category during the last quarter. The total number of shares increased from 9,815,996 to 10,815,996, reflecting the expanded shareholder base.

Overall Change (Mar 2024 – Dec 2024): The change in shareholding structure over this period is attributed to:

- Preferential allotment made to both the Promoter and Public categories.
- Conversion of warrants into equity in the public category, leading to a higher public shareholding percentage.

Despite the increase in public shareholding, the **Promoter and Promoter Group remain fully committed** to the company's vision and long-term growth strategy. Their continued stake reflects confidence in the company's future prospects.

Management Commentary

Mr. Gaurav Jindal, Managing Director of Quicktouch Technologies Limited, stated: "Our financial performance for the quarter and nine months ended December 31, 2024, is a testament to our strong business strategy and operational execution. Consistent profitability underscores our strategic focus on operational efficiency and sustainable revenue growth. Despite market fluctuations, we have maintained strong financial discipline, ensuring positive returns for our stakeholders. Furthermore, the recent increase in public shareholding enhances our market participation while our Promoter and Promoter Group remain fully committed to the Company's growth and vision. We are excited about the future and will continue to expand in the fintech and edutech sectors while strengthening our core offerings."

Outlook:

Quicktouch Technologies Limited remains optimistic about the future, backed by its strong financial fundamentals and market-driven approach. The Company will continue to explore new opportunities, enhance its digital offerings, and strengthen its presence in emerging sectors.

Forward-looking statements:

This press release contains forward-looking statements that involve risks and uncertainties. Actual results may differ materially from those expressed or implied in such statements due to various factors. The Company assumes no obligation to update any forward-looking statements.