

www.mbapl.com accounts@mbapl.com



(An ISO 9001:2015 Certified Company)

Date: 15.01.2025

National Stock Exchange of India Limited Exchange Plaza Bandra Kurla Complex, Bandra (East) Mumbai-400 051

Company Code: MBAPL

Dear Sir/Madam,

Pursuant to Regulation 30 of the Securities and Exchange Board of India (Listing Obligations and Disclosure Requirements) Regulations, 2015, please find enclosed herewith Result Presentation for the Quarter -3 for the financial year 2024-25 of the Company. The same shall also be uploaded on Company's website.

The above is for your kind information and records.

Thanking You,

For Madhya Bharat Agro Products Limited

Pallavi Sukhwal

(Company Secretary & Compliance Officer)

Place: Bhilwara

OSTWAL Madhya Bharat Agro Products Ltd (MBAPL) (A Unit of Ostwal Group of Industries)

Q3 FY25 Financial Results presentation

100

50



This presentation may contain forward-looking statements regarding future business developments and economic performance. These statements related to Madhya Bharat Agro Products Ltd (MBAPL) are based on current expectations and projections that involve a number of risks and uncertainties. Factors that could cause actual results to differ materially include market conditions, regulatory changes, competitive pressures, and technological advancements. We undertake no obligation to revise any forward-looking statements to reflect future events or circumstances.

The information in this presentation is provided on a best-effort basis and does not constitute an offer, recommendation, or invitation to purchase or subscribe for any securities. No offering of securities will be made except through a statutory offering document. We make no representation or warranty, express or implied, regarding the accuracy, completeness, fairness, or reasonableness of the contents of this presentation. Any reliance on this presentation is at your own risk.

We assume no obligation to update any forward-looking information contained herein. Third-party statements or projections included in this presentation are not adopted by us and we disclaim any responsibility for them.

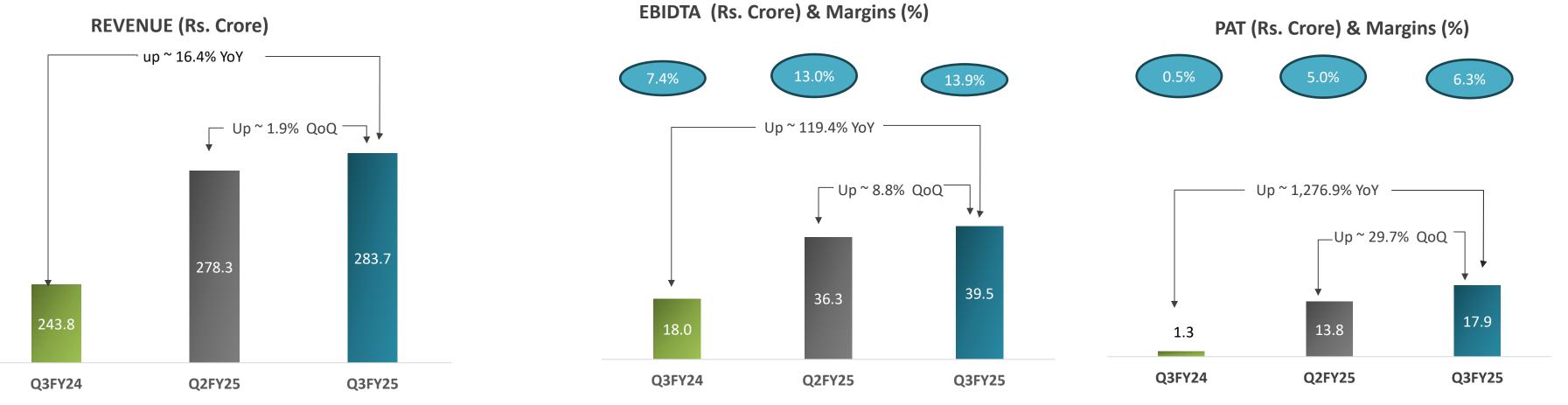


FINANCIAL HIGHLIGHTS





Performance Trend for the Quarter



Key quarterly highlights:

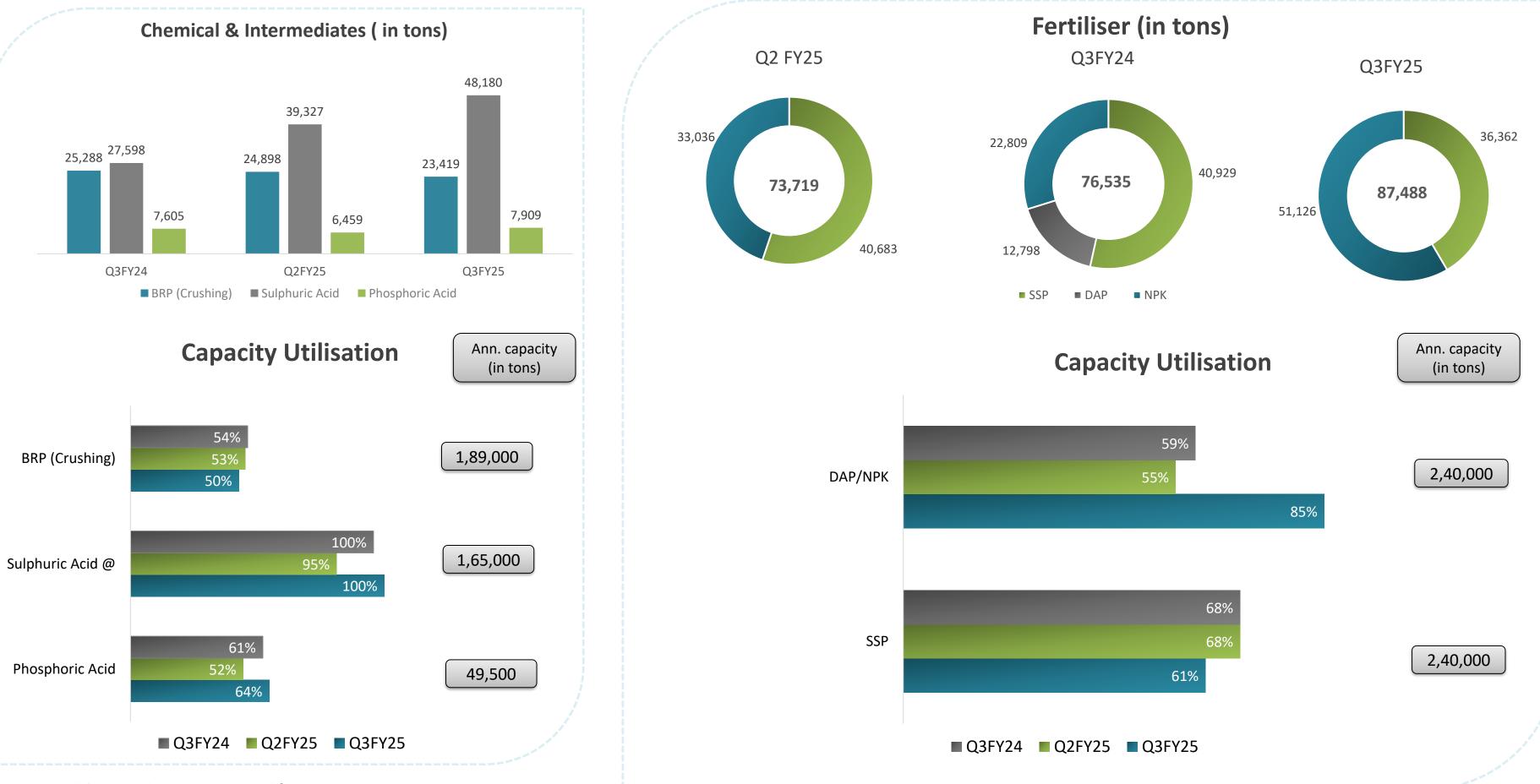
Performance highlights ٠

- Revenue up 16.4% YoY at Rs. 283.7 cr
- EBITDA up 119.4% YoY at Rs. 39.5 cr
- PAT up 1,276.9% YoY at Rs. 17.9 cr
- Subsidy outstanding as of Dec 31, 2024 is Rs. 77 cr as against Rs. 98 cr as of Sept 30, 2024.





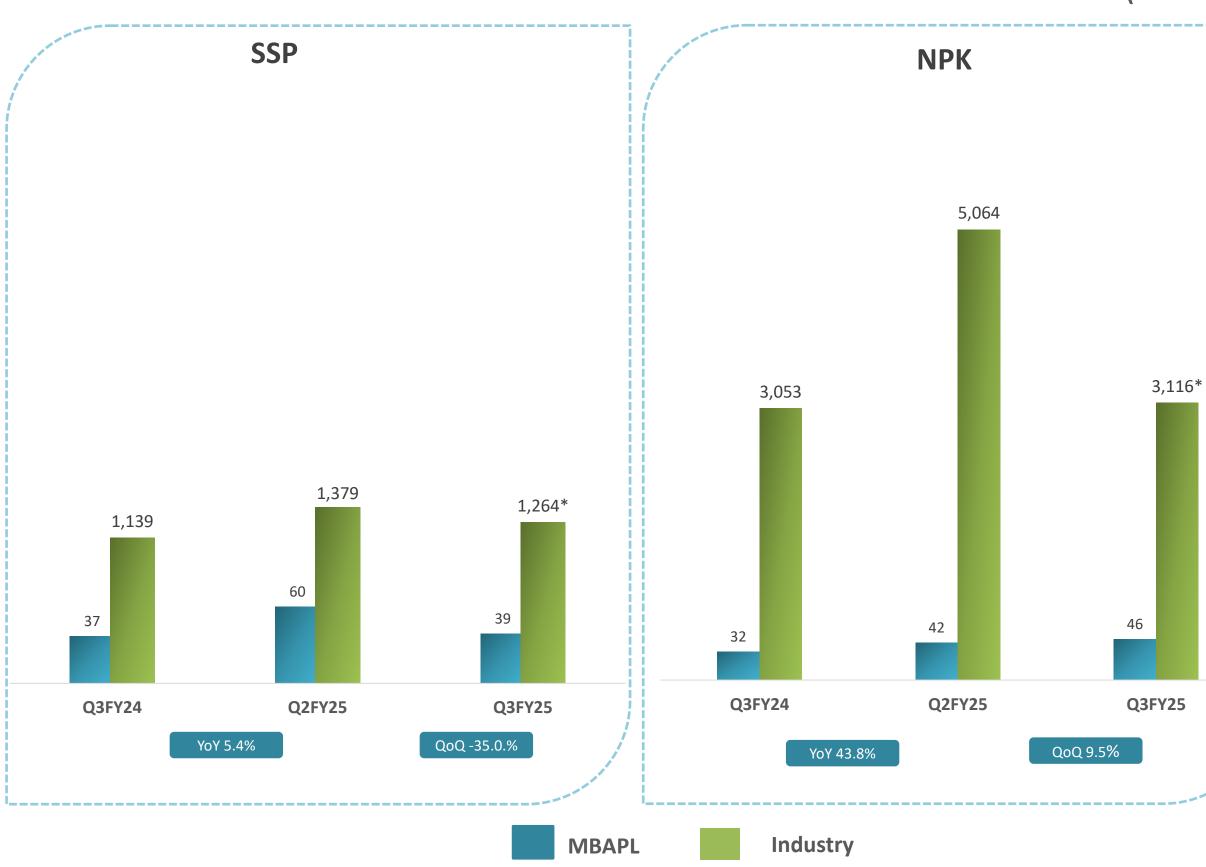
Production Volumes Summary



2 @ Sulphuric Acid Capacity increased from 99,000 MTPA to 165,000 MTPA in 4QFY24



Sales Volume Performance



* The industry data source is FAI, with information updated upto November 2024 only.





There were no DAP sold by the company in the quarter

Financials Summary

Particulars	Q3 FY25	Q2 FY25	QoQ%	Q3 FY24	ΥοΥ%	9M FY25	9M FY24	Υο Υ%
Revenue from operations	283.7	278.3	1.9	243.8	16.4	762.4	671.3	13.6
Other income	1.6	1.7	-5.9	0.4	300.0	4.9	2.2	122.7
Total Income	285.3	280.0	1.9	244.2	16.8	767.3	673.5	13.9
Expenses								
Cost of materials consumed	211.6	154.8	36.7	157.7	34.2	498.5	458.7	8.7
Changes in Inventories of finished goods, work in progress and stock in trade	-15.7	42.8	-136.7	37.4		19.6	33.4	-41.5
Employee benefits expenses	7.7	5.6	37.5	5.3	45.3	19.0	13.3	42.9
Depreciation and amortisation expenses	8.6	8.6	0.0	7.4	16.2	25.7	21.9	17.4
Finance cost	5.4	6.6	-18.2	4.4	22.7	20.9	18.3	14.2
Other expenses	40.6	38.8	4.6	25.4	59.8	115.9	83.3	39.1
Total expenses	258.2	257.2	0.4	237.6	8.7	699.6	628.9	11.2
EBIDTA (exc. Other income)	39.5	36.3	8.8	18.0	119.4	109.5	82.6	32.5
EBIDTA Margin	13.9	13.0	88 bps	7.4	654 bps	14.4	12.3	205 bp
EBIDTA Per Tonne (Rs.)	4,646.7	3,537.5		2,225.2		4,136.3	3,578.2	
Reported Profit After Tax	17.9	13.8	29.7	1.3	1276.9	43.2	23.5	83.8
PAT Margin	6.3	5.0	135 bps	0.5	578 bps	5.7	3.5	217 bp
Basic EPS(Rs./share)	2.04	1.58	-	0.15		4.93	2.68	



Chairman's Quote



Mr. M.K. Ostwal (Promoter, Chairman & Director)

"We are delighted to showcase our performance for this quarter. Our DAP/NPK plants were operating at 85% utilization which is the peak we have reached till now. With the stability in subsidy rates and excellent market scenario we have posted a very good EBITDA/ton of ~Rs. 4,650 per ton on blended level. Needless to say that our NPK profitability consistently remain one of the highest due to our backward integration. Our capex plan for Phosphoric Acid plant at MP and DAP/NPK plant at Maharashtra are on track and ensures growth in medium & long-term profitability for the company. The financial closure of ~Rs.248 crore of debt for Maharashtra project was one of our key milestone for the quarter. It showcases the confidence of banks on us and the project. We however are in continuous look out for newer growth opportunities with a long term strategy to improve our profitability and stakeholders wealth."

Key Updates & Outlook

Sagar, Madhya Pradesh

- A. Phosphoric Acid Expansion: 33,000 Ton
- All the regulatory formalities are completed and construction work is almost complete.
- The capacity is expected to commission before the target schedule of 2QFY26.
- B. New Land Bank Application for Capacity Expansion
- Applied for adjoining 17 hectares of land bank in Banda, Sagar for any future capacity expansion provisions.

Nardana, Dhule, Maharashtra

- During 3QFY25, the financial closure for the term loan of Rs.248cr was completed with SBI, Axis Bank and Federal Bank
- The project construction work is already under progress which is expected to commission by Oct 2026

QIP: Company has announced plans to raise upto Rs.200 crores by issuance of fresh equity through QIP to fund the capex plans



Business Scaling Strategy







Captive Business Diversification

Phosphoric acid to be supplied to regional fertilizer companies (beyond in-house use)







Geographical Diversification

New facility planned in Maharashtra, expanding beyond Madhya Pradesh





Maharashtra - Rs. 535 crore

- □ The Group has entered into a definitive agreement to purchase a fertilizer plant along with Phosphoric Acid & Ammonia Storage Plant based in Dahej.
- ■Plant from Dahej will be relocated at Nardana where the site development work is in progress on 587,350 Sq Mtr land allotted to the company.

Product	Upcoming Capacity	Commission by	Rationale
DAP/NPK	330,000 MT	3QFY27	Target new geographies.
Phosphoric Acid	99,000 MT	3QFY27	Captive Consumption and add new revenue stream by external sales
Sulphuric Acid	198,000 MT	3QFY27	Captive consumption

Madhya Pradesh - Rs. 70 crore		Product	Upcoming Capacity	Commission by	Rationale
 Company was allotted 137,052 sq mtrs of land adjacent to existi plant at Sagar, Madhya Pradesh Brown field expansion of phosphoric acid plant – 33,000 MT 	ng	Phosphoric Acid	33,000 MT	2QFY26	Captive Consumption

		INISHED GOO	DS		RAW MATERIA	L
Particulars	SSP	DAP/NPK	Organic Fertiliser	BRP	Sulphuric Acid	Phosphoric Acid
Existing Capacity	240,000	240,000	60,000	189,000	165,000 🔺	49,500 🔺
Proposed Capacity	-	330,000	-	-	198,000	132,000
Post Expansion Capacity	240,000	570,000	60,000	189000	363,000	181,500





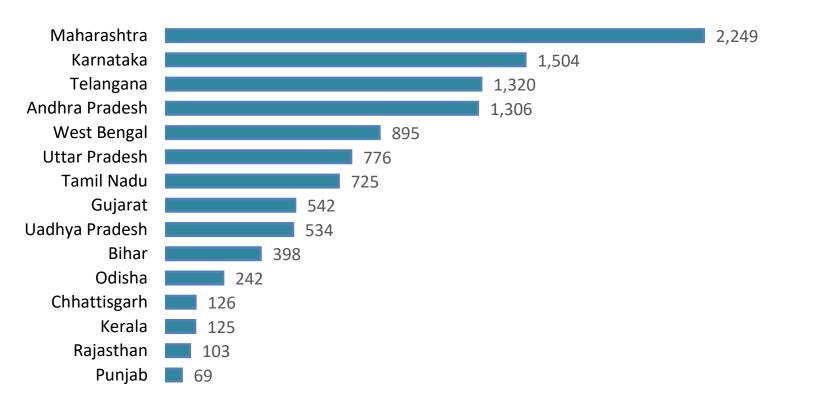
Maharashtra Expansion & Rationale

- **Planned Capacity Addition :**
 - DAP/NPK: 330,000 MTPA (Fungible plant with granulation capacities)
 - Phosphoric Acid: 99,000 MTPA
 - Sulphuric Acid: 198,000 MTPA
- 587,350 sq mtr land allotted by MIDC to the company in Nardana (Dhule), Maharashtra.
- Expected to Commission in October 2026

Rationale to set up plant in Maharashtra

Target New Markets: Maharashtra & Southern Markets

- Maharashtra is highest NPK/NPKs fertiliser consuming state of India



FY24 NPKs Consumption ('000 tons)

Note: above data is for only Western & Southern states of India which consumes majority NPK fertiliser of India. Source - FAI



Nearness to Port for Raw Material Imports and targeted Markets - Nearest Port Hazira is just ~275 kms from Nardana



MBAPL OVERVIEW अन्नदाता का साथ, किसान का विकास



MBAPL at a glance



- MBAPL is part of the Ostwal Group of Industries.
- Led by Mr. MK Ostwal, a first-generation technocrat entrepreneur and pioneer in SSP production from BRP.
- Mr. Pankaj Ostwal (Managing Director) and Mr. Praveen Ostwal (Director) have turned around four loss-making fertilizer units.
- MBAPL, acquired in 2004 as a loss-making unit, is now highly profitable.
- It is India's exclusive manufacturer with full backward integration.
- It manufactures and markets fertilizers under the brands 'Annadata' (SSP) and 'Bharat' (NPK/DAP complex).



Rajoua Plant in Sagar



Banda Plant in Sagar

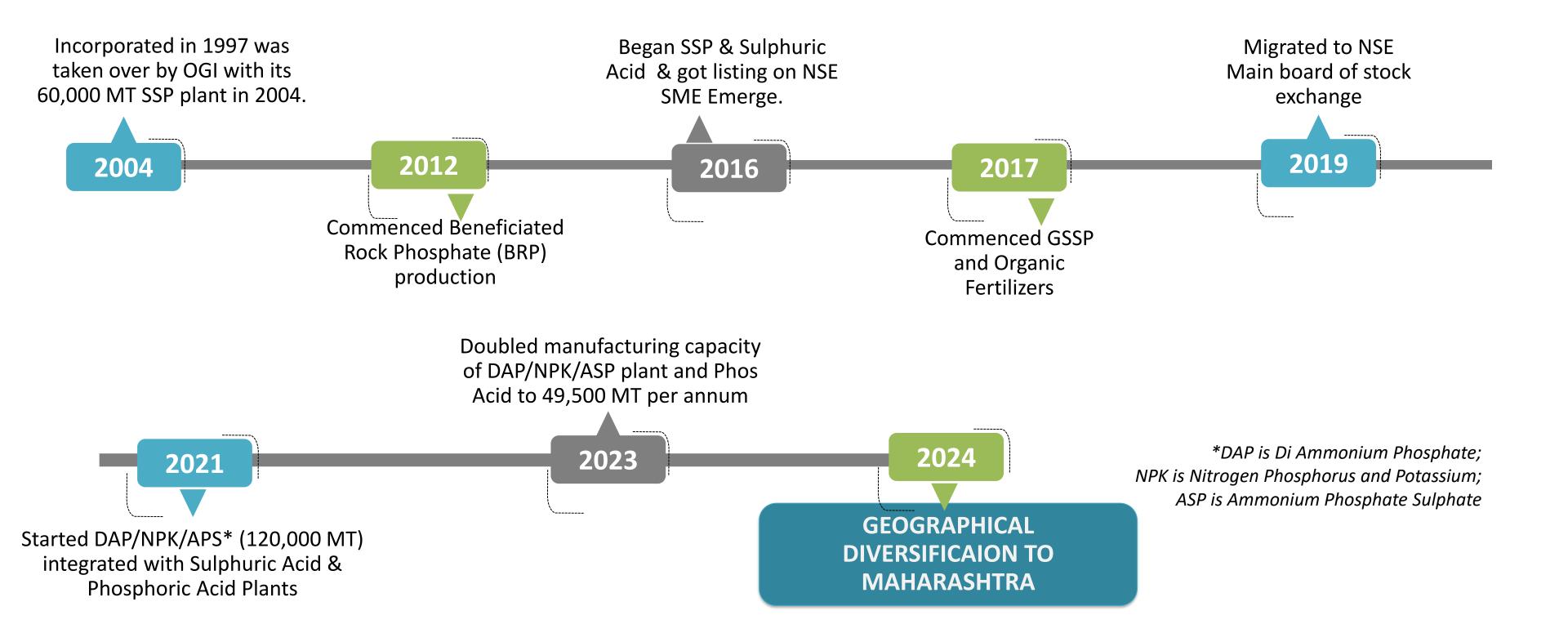
Credit A Stab CRISIL

Rs.2 Rev (Q3



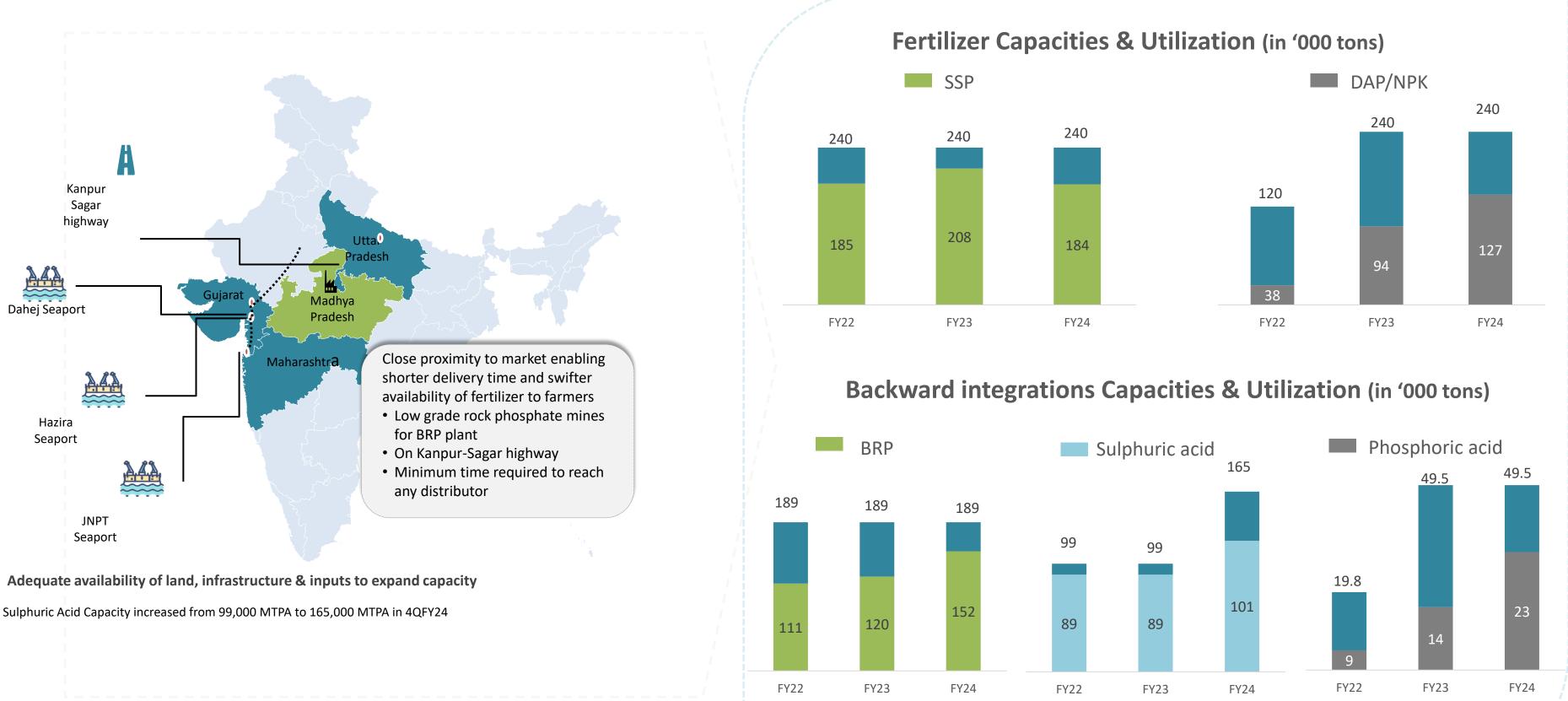


	Key I	Metrics	
it Rating ble	Group 's SSP mark 20%	et share 35%	Manufacturing Unit
L	Madhya Pradesh	Chhattisgarh	Sagar, Madhya Pradesh
	······································	ancials	
.284 Cr evenue (3FY25)	Rs.40 Cr EBIDTA (Q3FY25)	13.9 % EBIDTA Margin (Q3FY25)	Rs.4,646 EBIDTA Per ton (Q3FY25)
Rs.18 Cr PAT (Q3FY25)	18% ROCE (FY24)	0.83 Debt-Equity Rat (FY24)	io
	<u>ko</u> An	nual Capacity (MT)
Chemic	al		Fertilizer
Phosphoric 49,500	Sulphuric Acid 1,65,000	DAP/NPK 2,40,000	SSP 2,40,000
		etwork	
170+	2	,500+	30,000+

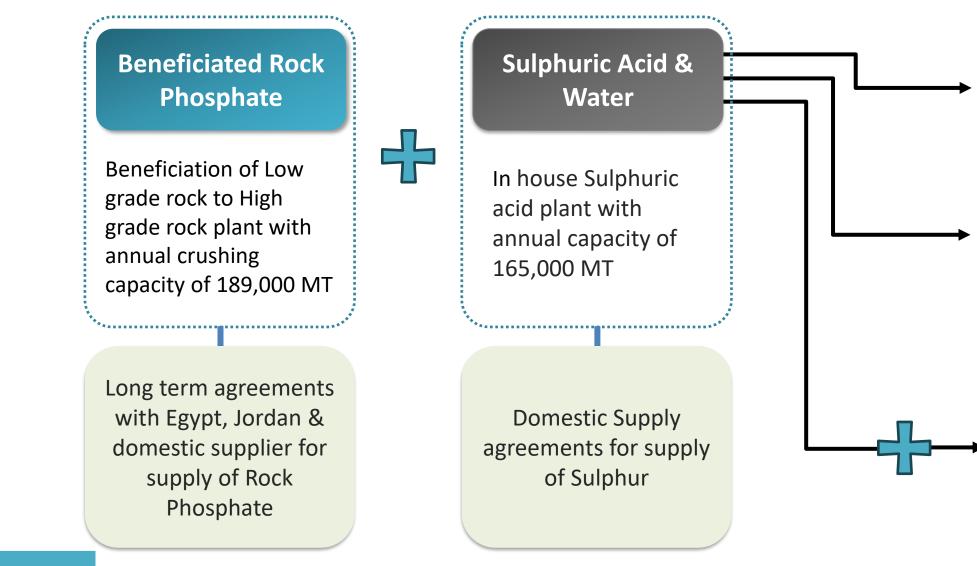




Strategic Location with regular capacity additions







Certifications

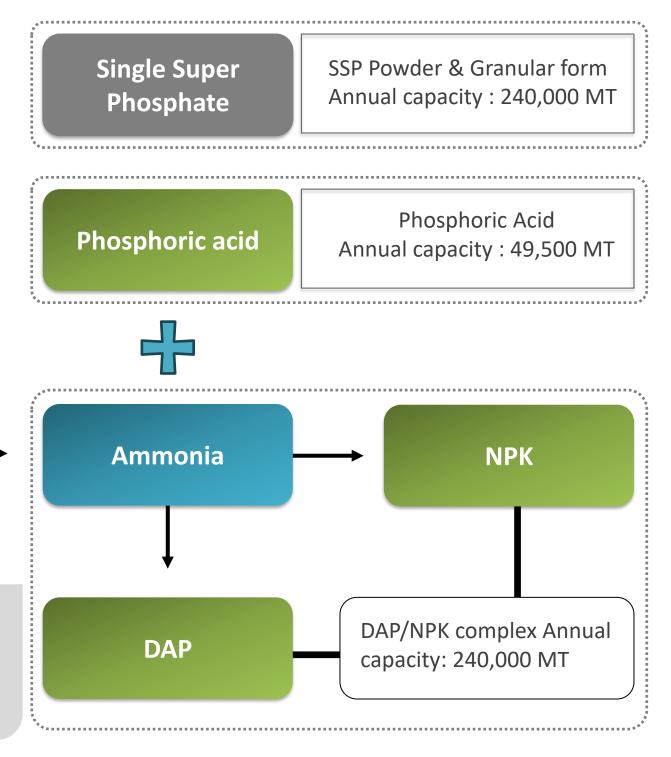
All facilities are ISO 9001:2015 compliant NABL: ISO/IEC 17025:2017

Authorization under Hazardous and other Waste for BRP, Phosphoric Acid, GSSP, SSP, Synthetic Gypsum / TSP, Complex Fertilizer

Authorization under Hazardous Waste for Alum, Di Calcium Phosphate, Oleum, Sulphur Bentonite and Sulphuric Acid

Access to adequate low grade rock phosphate and beneficiation ensures sustainable and efficient operations





Competitive Advantage

PROVEN track record

Time and again promoters have acquired & turnaround loss making units at low cost of acquisition

SECURED Raw Material Supplies

Entered into long term rock phosphate agreement domestic as well overseas

FREEDOM ON PRICING

Complex manufacturer are not governed by government to determine market price Low Opex, High Margins

Low Capex, High RoCE

STRATEGICALLY Located

Ö

Both the plants are located close to rock phosphate mines, sulphur sources and the irrigated markets




ONLY Fully Backward Manufacturer

Ability to beneficiate a lowgrade Rock Phosphate to High Grade Rock Phosphate

BENEFITS of Economies of Scale

Ostwal Group is 2nd largest SSP manufacturer enabling discounts on procurement and No.1 in PA capacities in North India

Promoters



Mr. M.K. Ostwal Promoter, Chairman & Director

Aged 68 years has a vast 44 years experience in the sector setting up various fertilizer capacities. He is regarded as is one of the pioneers of BRP based SSP technology. A commerce graduate and founder of Ostwal Group of Industries is the guiding force of the Group21



Mr. Pankaj Ostwal Promoter & Managing Director

Aged 46 years is a C.A by qualification with 23 years of experience in the field of fertiliser, textiles, chemical & mineral beneficiation. He is a commercial director and oversees all the Import and Export Business of the Ostwal Group of Industries.





Mr. Praveen Ostwal Promoter & Director

Aged 43 years he is a C.A by qualification & has 20 years of experience in the field of fertiliser, chemicals sector & mineral beneficiation. He is engaged in managing the Company domestic as well overseas acquisitions & bringing innovations in the group

Product Portfolio

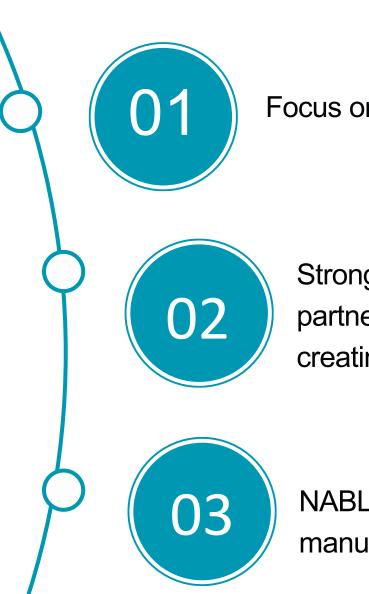




Focus farmer connect and sustainability

Sustainability

MBAPL is committed to sustainable agriculture. The company's fertilizers are designed to minimize the impact on soil and water resources and reduce greenhouse gas emissions. Providing farmers quality fertilizer which will directly help them to enrich crop and make land more fertile.





Focus on quality fertilizer for enrichment of crop

Strong focus on farmer education and partnerships by conducting camps at villages for creating awareness among them

NABL accredited laboratories at every manufacturing unit



Group CSR Activities



Donated drinking water tank

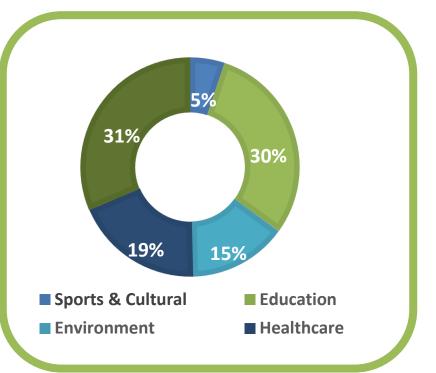


Planted around 10,000 trees inspired by PM initiative of "One tree in the name of mother"





Distributed plants to farmers





Distributed plants to farmers & school bags to school children

Organized Medical camp





Donated Furniture to school, distributed stationary, fruits to school children



Organized Medical camp



Distributed sweaters, woolens, food packets & food kits to scheduled tribes & nearby villages



THANK YOU

Email: <u>secretarial@mbapl.com</u>, <u>secretarial@ostwal.in</u>, <u>sourabh@mbapl.com</u>

> Investor Relation Team Email: <u>ir@mbapl.com</u>

MADHYA BHARAT AGRO PRODUCTS LIMTED (A Unit of Ostwal Group of Industries) Corp. Off.: Ostwal Heights, Urban Forest, Atun, Bhilwara (Raj)- 311802 CIN: L24121RJ1997PLC029126

