

15th November, 2024

To,

Manager

Dept. of Corporate Services

Bombay Stock Exchange Limited

Phiroze Jeejeebhoy Tower, Dalal Street, Mumbai – 400001 Fax:022- 22723121/2037/2039/2041

corp.relations@bseindia.com

Scrip Code: 532906

To,

Manager

Dept. of Corporate Services

The National Stock Exchange of India Limited

Exchange Plaza,

Bandra Kurla Complex, Bandra, Mumbai - 400051

Fax: 022-26598237/38,26598347/48

cmlist@nse.co.in

Scrip Code: MAANALU

<u>Subject: Disclosure under Regulation 30 of SEBI (Listing Obligations and Disclosures Requirements) Regulations, 2015</u>

Dear Sir / Madam,

In compliance with Regulation 30 of SEBI (Listing Obligations and Disclosure Requirements) Regulations, 2015, Please find attached herewith Investor Presentation.

The above information is also available on the website of the Company: - www.maanaluminium.com.

Kindly take the same on your records.

Thanking you,

Yours faithfully,

For Maan Aluminium Limited

SANDEEP

KUMAR

AGARMA

AGAMA

Sandeep AGARW

Company Secretary



INVESTOR PRESENTATION

SEPT. - 2024

► NSE: MAANALU

▶ BSE: 532906







One of the leading
Aluminium Extrusion
Company, consistently
delivering best-in-class
products and services.
Making our customers,
partners, and stakeholders
proud to be associated
with us



CHARTING THE COURSE OF OPERATIONAL SUCCESS



4,199 MT

Production achieved (HY-1 FY 24-25)



225+

Committed Employees



Capital W.I.P. for

200%

Increase in installed production capacity



1,200 MT

Annual Machining Capacity

₹382 Cr

Revenue (HY-1 FY 24-25)

3,600 MT

Annual Anodizing Capacity



316+

Active Customers

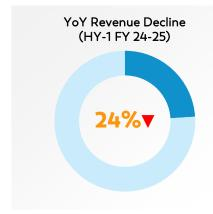


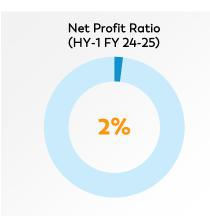
0.23

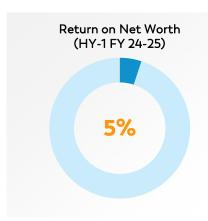
Debt/Equity (HY-1 FY 24-25)

NAVIGATING FINANCIAL SUCCESS IN NUMBERS







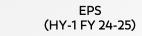








2.22 Times



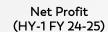


₹1.58 /- Share





₹40 Cr

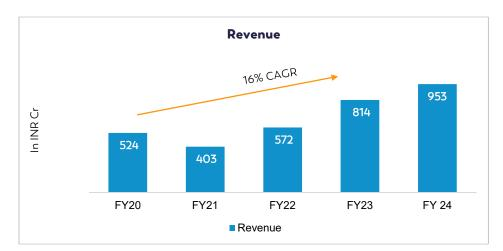


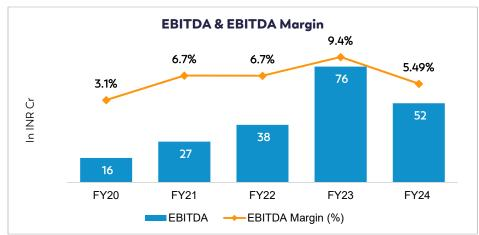


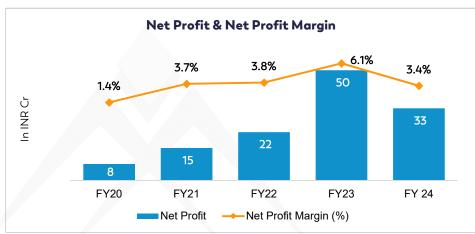
₹11 Cr

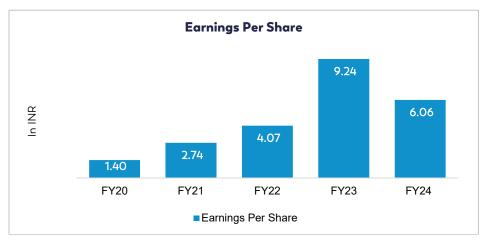
STRONG AND RESILIENT FINANCIAL INDICATORS











Note – Previous years' figures restated to give effect of Bonus and Split given in July 2023

YEARLY/HALF YEARLY FINANCIALS



(Amt. in INR crores)

Particulars	FY 22-23	FY 23-24	HY-1 FY 24-25
Revenue from operations	814	953	382
EBIDTA	76	52	15
Profit before tax (PBT)	67	44	11
Profit after tax (PAT)	50	33	9

QUARTERLY FINANCIALS



(Amt. in INR crores)

Particulars	Q1, FY 23-24	Q2, FY 23-24	Q3, FY 23-24	Q4, FY 23-24	Q-1, FY 24-25	Q-2, FY 24-25
Revenue from operations	207	295	213	237	177	205
EBIDTA	16	13	12	12	6	9
Profit before tax (PBT)	14	11	10	10	4	7
Profit after tax (PAT)	10	8	7	7	3	6

