REGISTERED OFFICE: GALA NO 06/106/206/306, SAPPHIRE BUILDING, DIAMOND

INDUSTRIAL ESTATE, VASAI (E), PALGHAR - 401208, MAHARASHTRA

PHONE NO.: +91 91 84689 68102

EMAIL ID: info@gsmfoils.com **WEBSITE:** www.gsmfoils.com

August 20, 2024

To,
The Manager (Listing Department)
National Stock Exchange of India Ltd.
Exchange Plaza,
Plot No. C/1, G Block,
Bandra – Kurla Complex,
Bandra (E), Mumbai – 400 051

Sub: Investor Presentation under Regulation 30 of SEBI (Listing Obligations and Disclosure Requirements) Regulations, 2015.

Ref: NSE Scrip Code: GSMFOILS

Dear Sir/Madam,

With reference to Regulation 30 of the SEBI (Listing Obligations and Disclosure Requirements) Regulations, 2015, please find enclosed the Investor Presentation for the year ended March 31, 2024 and up to the month ended July 31, 2024.

The above-mentioned Investor Presentation will also be available on website of the Company www.gsmfoils.com.

We request you to take the above on your records.

Thanking you For GSM FOILS LIMITED

SAGAR BHANUSHALI WHOLE TIME DIRECTOR DIN: 09126902



INVESTOR PRESENTATION







- 1. Company Overview
- 2. Business Overview

3. Financial Overview





ABOUT THE COMPANY









Investing in cutting-edge manufacturing techniques, GSM Foils ensures precision and efficiency. High-speed units and advanced testing guarantee products meet stringent pharmaceutical industry standards.



GSM Foils offers Blister Foils and Strip Pharma Foils, available in 0.020 to 0.040 microns, praised for exceptional abrasion resistance, tensile strength, and sealing capabilities.

Market Position and Growth

GSM Foils has built a strong market presence, sourcing top-quality raw materials from trusted vendors. The focus on quality over quantity fuels consistent growth.





JOURNEY & MILESTONES



Formed company in the name of GSM **FOILS LLP and** started aluminum foil buisness in Vasai.

Touched almost 80 % of our capacity during peak covid and did a heathly business.

Converted LLP firm to public limited and shifted to new premises of 15000 sq feet for further expansion of business.

2020

Addition of advance spares and tools to increase the heating capacity and speed across the machine for more productivity.

Installed new VMCH coating machine with advance feature and high speed to improve production and efficiency.

Company listed at **NSE EMERGE** platform.







Sagar Girish Bhanushali

Designation: Chairman and CFO

Qualification: Chartered Accountant

Experience: 4 Years



Mohansingh L Parmar

Designation: Managing Director

Qualification: Under Graduate in Commerce

Experience: 5 Years



MANUFACTURING FACILITY





A multi-level facility with a total area of 15,000 square feet, spanning ground plus three floors.



VMCH Coating Machine

Poly Lamination Machine



Foil Washing Machine



VMCH Solution Application Machine



Drum Slitting Machine



Printing Machine



Gala No 06/106/206 /306, Sapphire Building, **Diamond** Industrial Estate, Vasai East, Thane, Maharashtra



© CERTIFICATIONS & DECLARATIONS















RESIDUAL -SOLVENT DECLARATION



TSE/BSE DECLARATION



CGMP CERTIFICATE



BIS **CERTIFICATE**



OUR MANUFACTURING CAPABILITIES



Quality Assurance & Compliance

Customer-Centric Approach

Product Innovation Vertical Integration

Ensures topquality products through advanced testing and strict adherence to ISO 9001:2015 standards. Customizes
packaging solutions
and maintains
reliable delivery,
building strong,
long-term client
relationships.

Continuous investment in R&D drives product innovation, keeping GSM Foils ahead of industry trends.

Strong supplier partnerships enable consistent quality and competitive pricing, enhancing GSM Foils' market position.















PRODUCT OFFERING: BLISTER FOIL





Blister Pack Formation

Consist of a thermoformed plastic tray or cold-formed tray sealed with aluminium foil or plastic lidding.

Protection Against Degradation

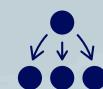
Protects pharmaceutical products from moisture, oxygen, and light, ensuring the efficacy and hygiene of the tablets.

Layer

Blister foils, primarily 20 and 25-micron thick, consist of nitrocellulose coating, vinyl solution, and bare aluminium foil.







BLISTER FOIL: TYPES





Medication is released by tearing open the package, constructed from paper, PET, and aluminium foil/HSC.



Peel-Open Blister Packaging

Medication is accessed by peeling off the lidding, which combines aluminium with a paper or paper/PET backing.



Medication is dispensed by peeling back the lidding and pushing through the aluminium foil; lidding is layered with paper/PET/aluminium/HSC.



Tear-Open Blister Packaging

Medication is released by tearing open the package, constructed from paper, PET, and aluminium foil/HSC.



PRODUCT OFFERING: ALUMINIUM STRIP PHARMA FOILS





Superior Protection

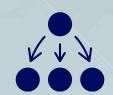
Aluminium foils provide complete insulation against light, gases, moisture, and germs, ensuring each capsule is individually protected.

Special Usage

Strip Foils are used for the drugs, which are light sensitive to mid sensitive to highly sensitive.

Layer

Strip foils consist of nitrocellulose coating, 30 or 40-micron aluminium, and 150 GSM LDPE, offering greater strength than blister foils.



ALUMINIUM STRIP PHARMA FOILS: TYPES





0.30 mm Strip Foil

A 30-micron aluminum foil with 150 GSM LDPE, designed for standard pharmaceutical packaging.

Ideal for products where a standard level of protection is required without compromising on cost-effectiveness.



A thicker 40-micron aluminum foil with 150 GSM LDPE, providing enhanced strength and barrier properties.

Used for packaging moisture-sensitive medications, high-value pharmaceuticals, or products requiring extended shelf life and enhanced protection.







Bursting Strength Test

Measures the maximum pressure required to rupture the foil, ensuring durability.

Peeling Strength Test

Assesses the force needed to peel the foil layers apart, confirming adhesion quality.

Sealing Strength Test

Evaluates the strength of sealed joints, ensuring secure packaging integrity.

Bond Strength Test

Tests the adhesion between layers, ensuring the foil remains intact under stress.

GSM Calculator

Calculates the grammage per square meter, ensuring material consistency and quality.

Digital Controlled Hot Plate

Ensures accurate heating for viscosity testing, crucial for maintaining product quality.

Viscosity Cup

Measures the viscosity of liquids, ensuring consistent flow properties during production.

Pinhole Count Box

Detects pinholes in the foil, ensuring no defects that could compromise product integrity.



















Plans to extend market presence by entering new regions across India, targeting untapped markets for growth.



To develop a new line of food foils, enhancing product variety and meeting diverse consumer needs.



Innovation in Technology

Investing in advanced machinery and adopting new technologies to stay competitive and improve product quality and efficiency.

Tier 1 Excellence

To be the provider of pharma foils for Tier 1 clients, prioritizing innovation, reliability, and industry-leading standards.




Acquisitions

Explore opportunities for industry acquisitions or mergers and consider acquiring an LDPE plant for enhanced foil manufacturing.

Strategic Integration

Plan to pursue backward integration by entering the rolling mill business and forward integration by opening depots in Gujarat and Bangalore.



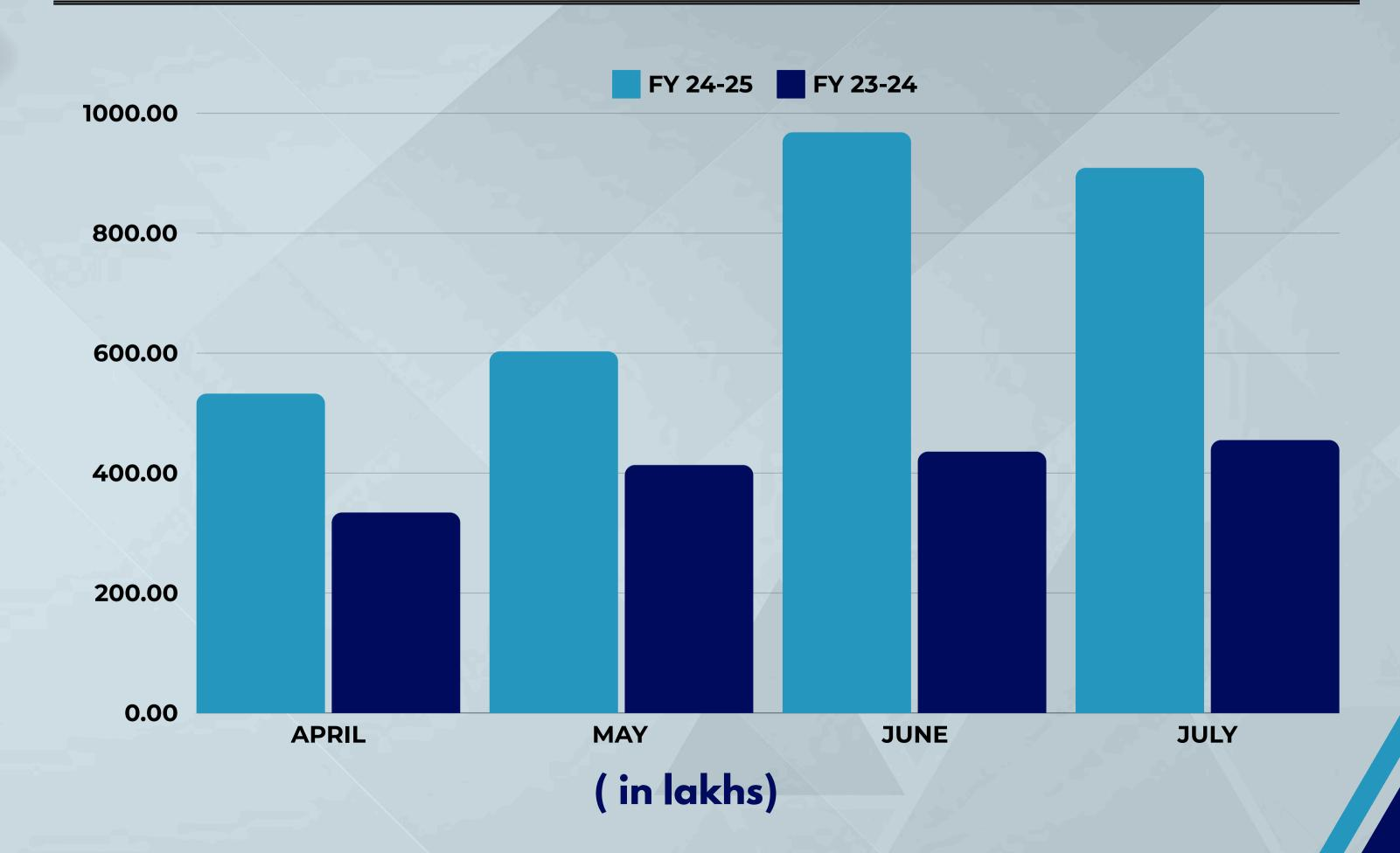






*** MONTHLY REVENUE (FY 24-25 VS 23-24)





191 PROFIT & LOSS STATEMENT



Particulars	FY 23-24 (Amount in Lakhs)	FY 22-23 (Amount in Lakhs)
D ((E47E OF	4500 24
Revenue from Operations	5175.05	6588.36
Other Income	-	0.33
Total Income (I)	5175.05	6588.69
Expenses		
Purchases	902.71	5938.26
Cost of Material Consumed	3766.16	=
Change in Inventories of nished Goods, WIP & Stock in Trade	(471.97)	(23.63)
Employee benefit expenses	120.61	98.29
Depreciation & Amortization Expense	16.67	15.74
b-Contract Labour Charges	33.80	47.85
Finance Cost	168.82	35.66
Other Expenses	379.92	246.70
Total Expenses (II)	4916.72	6358.87
Tax Expenses (III)	70.38	68.95
ofit/(Loss) for period (I-II-III)	187.95	160.87





Particular	FY 23-24 (Amount in Lakhs)	FY 22-23 (Amount in Lakhs)
Equity and Liabilities		
Share Capital	937.17	930.95
Other Equity	166.09	-
Total	1103.26	930.95
Non-current liabilities		
Long-Term Borrowings	424.46	-
Other Long Term Liabilities	-	-
Long Term Provisions	-	-
Deferred Tax Liabilities	0.35	-
Total Non-Current Liabilities	424.81	-
Current Liabilities		
Short-Term Borrowings	117.52	242.43
Trade Payables due to Creditors other than micro and small enterprises	262.40	198.53
Other current liabilities	15.84	-
Short term Provisions	73.34	13.86
Total Current Liabilities	469.1	454.82
Total	1997.17	1385.77

Particular	FY 23-24 (Amount in Lakhs)	FY 22-23 (Amount in Lakhs)
Non- current assets		(Allieone in Editio)
Property, Plant & Equipments	83.5	90.72
Right of Use Assets		-
Capital WIP	-	-
Intangible Assets	-	
Investments	-	-
Deferred Tax Assets (Net)	-	-
Long Term Loans & Advances	-	-
Other Non Current Assets	<u>-</u>	-
Total Non-Current Assets	83.5	90.72
Current Assets		
Current Investments	-	-
Inventories	1023.45	551.48
Trade Receivables	723.46	681.64
Cash & Bank Balances	39.54	49.10
Short Term Loans & Advances	85.92	-
Current Tax Asset (Net)	-	-
Other Current Assets	41.3	12.83
Total Current Assets	1913.67	1295.05
Total	1997.17	1385.77





Particulars	FY 23-24 (Amount in Lakhs)	FY 22-23 (Amount in Lakhs)
Cash Flow from Operating activities	(1371.54)	60.36
Cash Flow from Investing activities	(96.76)	(71.54)
Cash Flow from Financing activities	1507.84	19.17
Net Cash and Cash equivalents	39.54	7.99
Opening Cash and Cash equivalents	0	41.11
Closing Cash and Cash equivalents	39.54	49.10

SAFE HARBOUR STATEMENT



This presentation and the accompanying slides (the "Presentation"), which have been prepared by GSM FOILS Limited (the "Company"), have been prepared solely for information purposes and do not constitute any offer, recommendation or invitation to purchase or subscribe for any securities, and shall not form the basis or be relied on in connection with any contract or binding commitment whatsoever. No offering of securities of the Company will be made except by means of a statutory offering document containing detailed information about the Company.

This Presentation has been prepared by the Company based on information and data which the Company considers reliable, but the Company makes no representation or warranty, express or implied, whatsoever, and no reliance shall be placed on, the truth, accuracy, completeness, fairness and reasonableness of the contents of this Presentation. This Presentation may not be all inclusive and may not contain all of the information that you may consider material. Any liability in respect of the contents of, or any omission from, this Presentation is expressly excluded.

Certain matters discussed in this Presentation may contain statements regarding the Company's market opportunity and business prospects that are individually and collectively forward-looking statements. Such forward-looking statements are not guarantees of future performance and are subject to known and unknown risks, uncertainties and assumptions that are difficult to predict.

These risks and uncertainties include, but are not limited to, the performance of the Indian economy and of the economies of various international markets, the performance of the industry in India and world-wide, competition, the company's ability to successfully implement its strategy, the Company's future levels of growth and expansion, technological implementation, changes and advancements, changes in revenue, income or cash flows, the Company's market preferences and its exposure to market risks, as well as other risks.

The Company's actual results, levels of activity, performance or achievements could differ materially and adversely from results expressed in or implied by this Presentation. The Company assumes no obligation to update any forward-looking information contained in this Presentation. Any forward-looking statements and projections made by third parties included in this Presentation are not adopted by the Company and the Company is not responsible for such third party statements and projections.



THANKYOU

Address: Gala No 06/106/206/306, Sapphire Industrial Premises, Diamond Industrial Estate, Waliv, Vasai (East), Palghar, Maharashtra, India

Phone: +91-996777526

Email: info@gsmfoils.com Website:www.gsmfoils.com